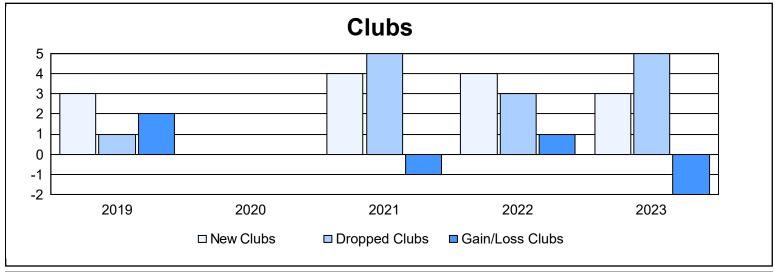
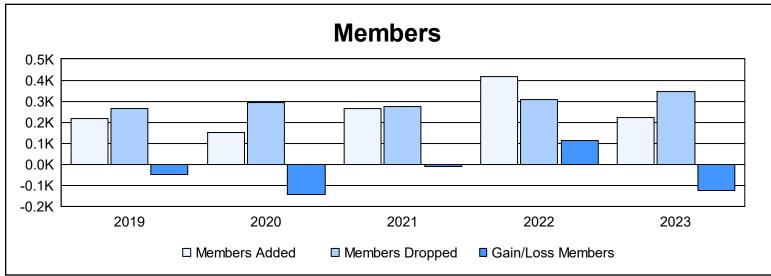
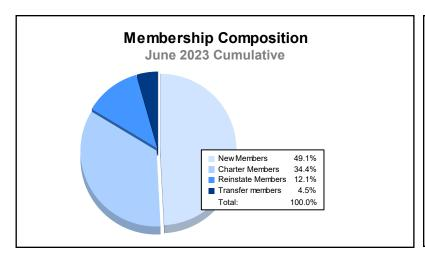
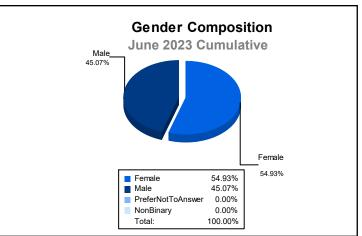
District G 2 As of June 2023 Cumulative

Year	New Clubs	Dropped Clubs	Gain/ Loss Clubs	New Members	Charter Members	Reinstate Members	Transfer Members	Total Member Added	Total Members Dropped	Gain/ Loss Members
2018-2019	3	1	2	105	101	11	1	218	265	-47
2019-2020	0	0	0	110	3	37	1	151	293	-142
2020-2021	4	5	-1	108	106	46	3	263	275	-12
2021-2022	4	3	1	242	122	38	17	419	306	113
2022-2023	3	5	-2	110	77	27	10	224	347	-123
Average	3	3	0	135	82	32	6	255	297	-42









MBR0065 Page 2 of 2 5/10/2024 0:27:49PM